Child Well-Being Fund Ukraine

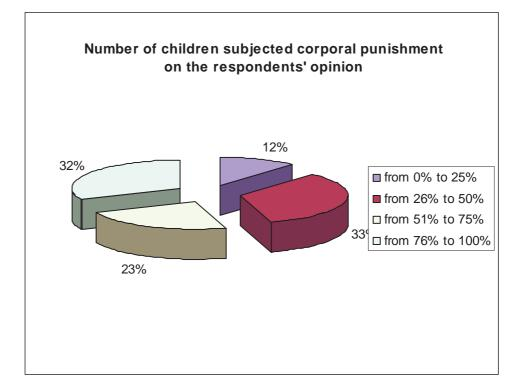
Public opinion monitoring in Ukraine: July 2009

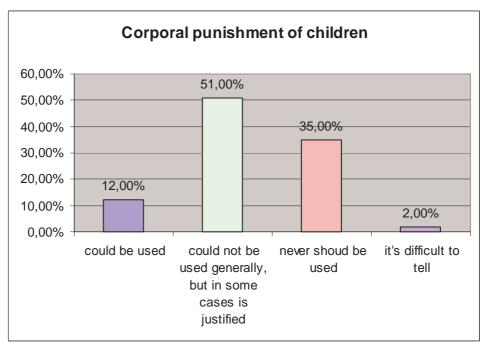
The survey was conducted in the period from 6th till 12th of July 2009 by the company "ADV Energy".

Information was collected during 'face to face' individual interviews at the locations of respondents' residences.

1501 respondents were interviewed. All respondents were of the age over 25 and have their own children.

Ukraine						
Question	Variants of answers	Number	%			
1. If one regards all children in	1) from 0% to 25%	175	11,66%			
your country as 100%, please estimate how many of them (in percent) are	2) from 26% to 50%	505	33,65%			
subjected to corporal punishment (or beating/spanking as a punishment) in	3) from 51% to 75%	345	22,99%			
their families?	4) from 76% to 100%	476	31,70%			
	1) could be used if parents consider it effective	173	12%			
2. Do you agree with the following statements that corporal punishment of children:	2) could not be used generally, but in some cases its use is justified	764	51%			
	3) never should be used	527	35%			
	4) It's difficult to tell	37	2%			

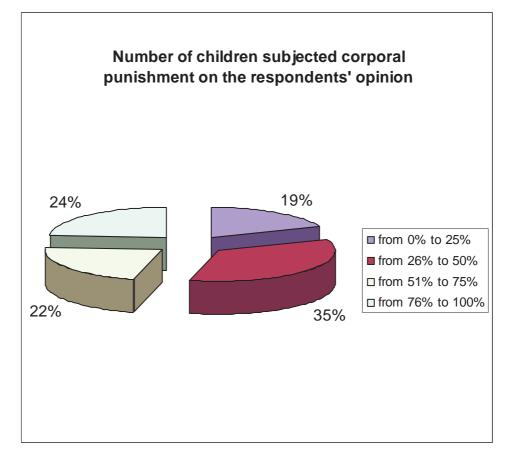


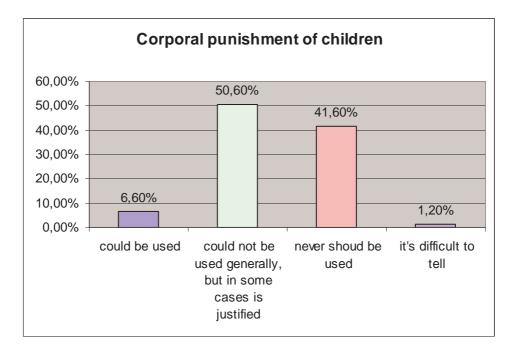


Central region of Ukraine

Number of respondents is 500.

Central region of Ukraine							
Question	Question Variants of answers Number						
1. If one regards all children in	1) from 0% to 25%	94	18,80%				
your country as 100%, please estimate how many of them (in percent) are	2) from 26% to 50%	176	35,20%				
subjected to corporal punishment (or beating/spanking as a punishment) in their families?	3) from 51% to 75%	110	22,00%				
	4) from 76% to 100%	120	24,00%				
2. Do you agree with the following statements that corporal punishment of children:	1) could be used if parents consider it effective	33	6,6%				
	2) could not be used generally, but in some cases its use is justified	253	50,6%				
	3) never should be used	208	41,6%				
	4) It's difficult to tell	6	1,2%				

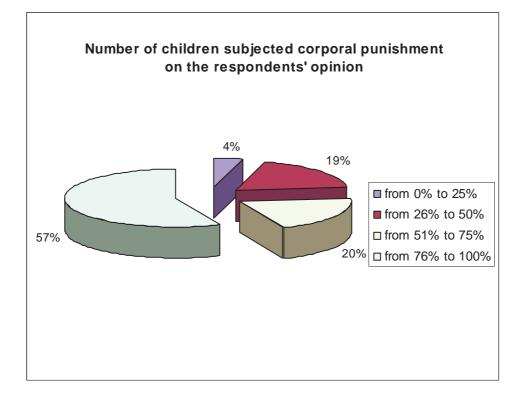


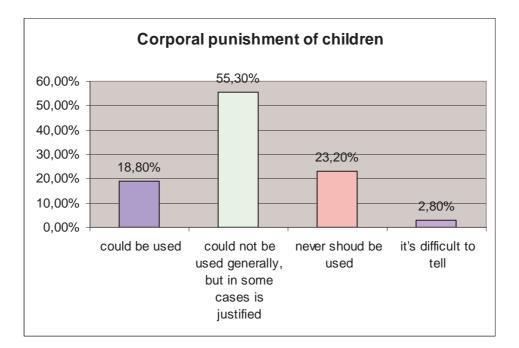


Eastern region of Ukraine

Number of respondents is 5001.

East						
Question	Variants of answers	Number	%			
1. If one regards all children in	1) from 0% to 25%	21	4,19%			
your country as 100%, please estimate how many of them (in	2) from 26% to 50%	96	19,16%			
percent) are subjected to corporal punishment (or beating/spanking as a punishment) in their families?	3) from 51% to 75%	102	20,36%			
	4) from 76% to 100%	282	56,29%			
2. Do you agree with the following statements that corporal punishment of children:	1) could be used if parents consider it effective	94	18,76%			
	2) could not be used generally, but in some cases its use is justified	277	55,29%			
	3) never should be used	116	23,15%			
	4) It's difficult to tell	14	2,79%			



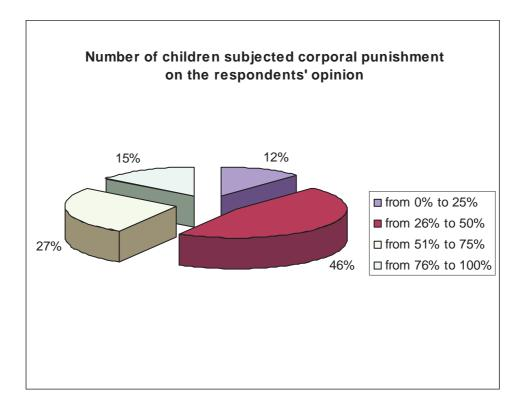


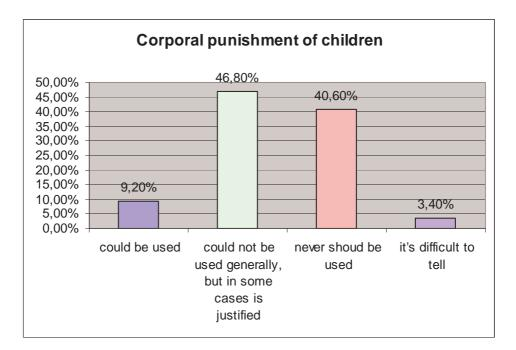
Western region of Ukraine

Number of respondents is 500.

West						
Question	Variants of answers	Number	%			
1. If one regards all children in your country as 100%, please estimate how many of them (in percent) are subjected to corporal punishment (or beating/spanking as a	1) from 0% to 25%	60	12,00%			
	2) from 26% to 50%	233	46,60%			
	3) from 51% to 75%	133	26,60%			

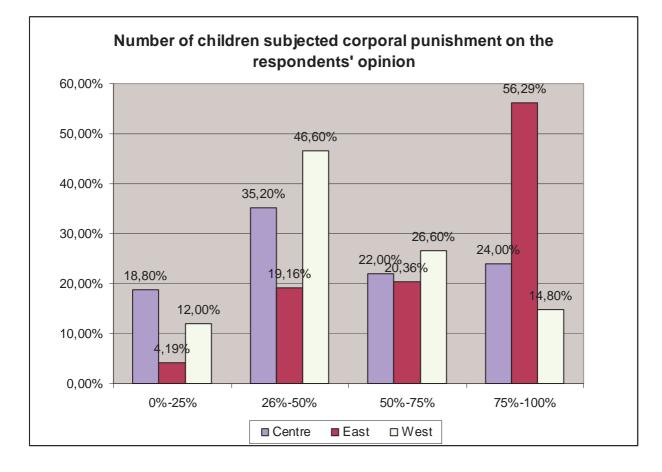
punishment) in their families?	4) from 76% to 100%	74	14,80%
2. Do you agree with the following statements that corporal punishment of children:	1) could be used if parents consider it effective	46	9,2%
	2) could not be used generally, but in some cases its use is justified	234	46,8%
	3) never should be used	203	40,6%
	4) It's difficult to tell	17	3,4%





Number of children subjected corporal punishment on the respondents' opinion (%).

	Cer	ntre	East		West		General	
	Number	%	Number	%	Number	%	Number	%
0%-25%	94	18,80%	21	4,19%	60	12,00%	175	11,66%
26%-50%	176	35,20%	96	19,16%	233	46,60%	505	33,65%
50%-75%	110	22,00%	102	20,36%	133	26,60%	345	22,99%
75%-100%	120	24,00%	282	56,29%	74	14,80%	476	31,70%



Distribution of replies to the question: "Do you agree with the following statements that corporal punishment of children :..."

	Centre	East	West	General
could be used if parents consider it effective	6,6%	18,8%	9,2%	12%
could not be used generally, but in some cases its use is justified	50,6%	55,3%	46,8%	51%
never should be used	41,6%	23,1%	40,6%	35%
It's difficult to tell	1,2%	2,8%	3,4%	2%

